2016-05-31

- · Number of patients
- Age at study
- Body Mass Index
- · Years of education
- Alcohol user
- Tobacco user
- · Caffeine Use
- · Caffeine types
- Exercise
- Exercise frequency
- Pesticides
- Welding
- Prior Medication Use, NSAID
- Prior Medication Use, statin
- Prior Medication Use, hormone
- Prior Medication Use, PPI
- · Health maintenance exams
- Special diets
- Mediterranean Diet Score
- Mediterranean Diet interpretation
- CES-D Score
- CES-D interpretation
- GAD7 score
- GAD7 interpretation
- ISI score
- ISI interpretation
- 9HPT, dominant trial 2
- 9HPT, nondominant trial 2
- 25ft walk trial 2
- Brain health quiz answered yes
- STMS score
- STMS interpretation
- UPDRS motor score
- AD8 score
- AD8 interpretation
- Parkinsonism screening score
- Parkinsonism screening interpretation
- · Brain health readiness score
- · Impression, cognitive impairment
- · Impression, parkinsonism
- · Impression, at least one risk factor
- · Head injury with lost consciousness
- Head injury received medical attention
- Prior nootropics

- Prior dopaminergics
- Prior nutraceuticals
- CT head
- MRI brain
- PET glucose
- · PET amyloid
- Datscan
- EEG
- Neuropsychology
- Polysomnography
- · Genetic testing
- CSF amyloid/tau ratio
- Family history dementia
- · Family history dementia, members
- Family history Parkinsons
- · Family history Parkinsons, members
- Family history ALS
- Family history ALS, members
- Family history depression
- · Family history depression, members
- Family history sleep apnea
- Family history sleep apnea, members

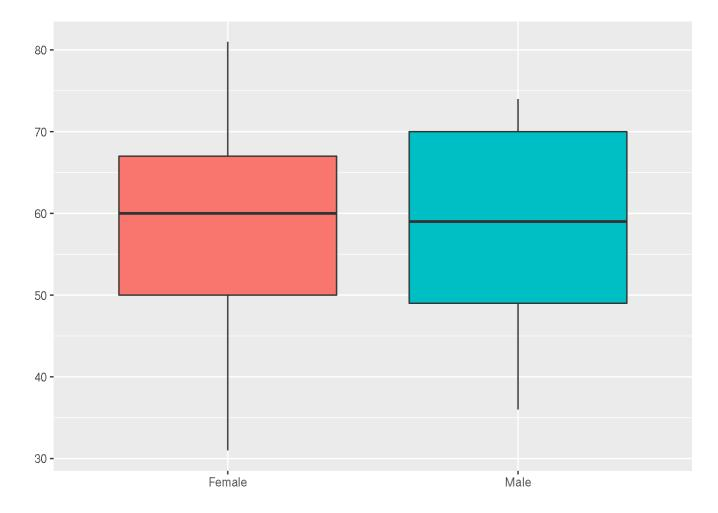
Number of patients

Overall

Female	81
Male	37
No Data	0
Sum	118

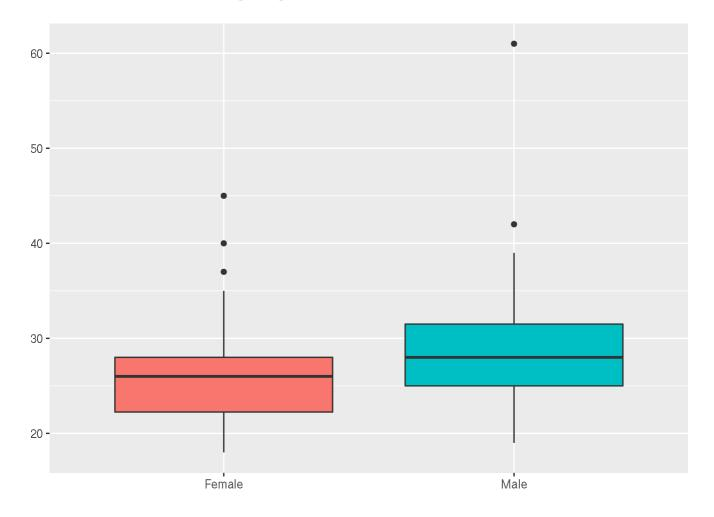
Age at study

Min	Median	Mean	Max	StdDev	NoData
31.00	59.50	59.05	81.00	11.76	0



Body Mass Index

Min	Median	Mean	Max	StdDev	NoData
18.00	27.00	27.20	61.00	6.06	5



Years of education

12	5
13	2
14	10
15	3
16	30
17	7
18	32
19	9
20	5
21	2
22	2
23	1

24	1
26	3
28	1
30	1
BS/GS	1
College	1
MBA	1
No Data	1
Sum	118

	Female	Male	No Data	Sum
12	4	1	0	5
13	1	1	0	2
14	5	5	0	10
15	1	2	0	3
16	20	10	0	30
17	6	1	0	7
18	25	7	0	32
19	4	5	0	9
20	3	2	0	5
21	2	0	0	2
22	2	0	0	2
23	1	0	0	1
24	1	0	0	1
26	3	0	0	3
28	1	0	0	1
30	0	1	0	1
BS/GS	0	1	0	1

College	0	1	0	1
MBA	1	0	0	1
No Data	1	0	0	1
Sum	81	37	0	118

Alcohol user

Overall

No	24
Yes	94
No Data	0
Sum	118

Gender

	Female	Male	No Data	Sum
No	13	11	0	24
Yes	68	26	0	94
No Data	0	0	0	0
Sum	81	37	0	118

Tobacco user

Overall

Never	64
Passive	1
Quit	51
Yes	2
No Data	0
Sum	118

	Female	Male	No Data	Sum
Never	46	18	0	64

Passive	1	0	0	1
Quit	33	18	0	51
Yes	1	1	0	2
No Data	0	0	0	0
Sum	81	37	0	118

Caffeine Use

Overall

No	23
Yes	95
No Data	0
Sum	118

Gender

	Female	Male	No Data	Sum
No	16	7	0	23
Yes	65	30	0	95
No Data	0	0	0	0
Sum	81	37	0	118

Caffeine types

Overall

Coffee	79
Soda	20
Tea	24
No Data	23
Sum	146

	Female	Male	No Data	Sum
Coffee	54	25	0	79

Soda	15	5	0	20
Tea	20	4	0	24
No Data	16	7	0	23
Sum	105	41	0	146

Exercise

Overall

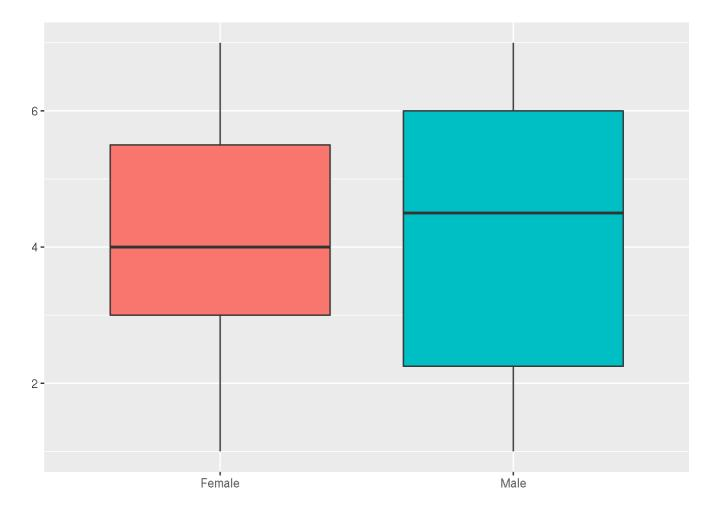
No	25
Yes	93
No Data	0
Sum	118

Gender

	Female	Male	No Data	Sum
No	14	11	0	25
Yes	67	26	0	93
No Data	0	0	0	0
Sum	81	37	0	118

Exercise frequency

Min	Median	Mean	Max	StdDev	NoData
1.00	4.00	4.31	7.00	1.81	25



Pesticides

Overall

No	98
Yes	20
No Data	0
Sum	118

Gender

	Female	Male	No Data	Sum
No	65	33	0	98
Yes	16	4	0	20
No Data	0	0	0	0
Sum	81	37	0	118

Welding

Overall

No	112
Yes	5
No Data	1
Sum	118

Gender

	Female	Male	No Data	Sum
No	79	33	0	112
Yes	1	4	0	5
No Data	1	0	0	1
Sum	81	37	0	118

Prior Medication Use, NSAID

Overall

No	62
Yes	56
No Data	0
Sum	118

Gender

	Female	Male	No Data	Sum
No	42	20	0	62
Yes	39	17	0	56
No Data	0	0	0	0
Sum	81	37	0	118

Prior Medication Use, statin

No	76
Yes	42

No Data	0
Sum	118

Gender

	Female	Male	No Data	Sum
No	57	19	0	76
Yes	24	18	0	42
No Data	0	0	0	0
Sum	81	37	0	118

Prior Medication Use, hormone

Overall

No	15
Yes	66
No Data	37
Sum	118

Gender

	Female	Male	No Data	Sum
No	15	0	0	15
Yes	66	0	0	66
No Data	0	37	0	37
Sum	81	37	0	118

Prior Medication Use, PPI

Overall

No	19
Yes	7
No Data	92
Sum	118

	Female	Male	No Data	Sum
No	12	7	0	19
Yes	3	4	0	7
No Data	66	26	0	92
Sum	81	37	0	118

Health maintenance exams

Overall

Dental visit	105
Gynecology visit (women only)	50
None	1
Primary care physician visit	109
No Data	0
Sum	265

Gender

	Female	Male	No Data	Sum
Dental visit	73	32	0	105
Gynecology visit (women only)	50	0	0	50
None	1	0	0	1
Primary care physician visit	74	35	0	109
No Data	0	0	0	0
Sum	198	67	0	265

Special diets

Diabetic diet	1
Gluten free	7
High protein (e.g. Atkins, Dukan, South Beach)	2
Lactose free diet	2

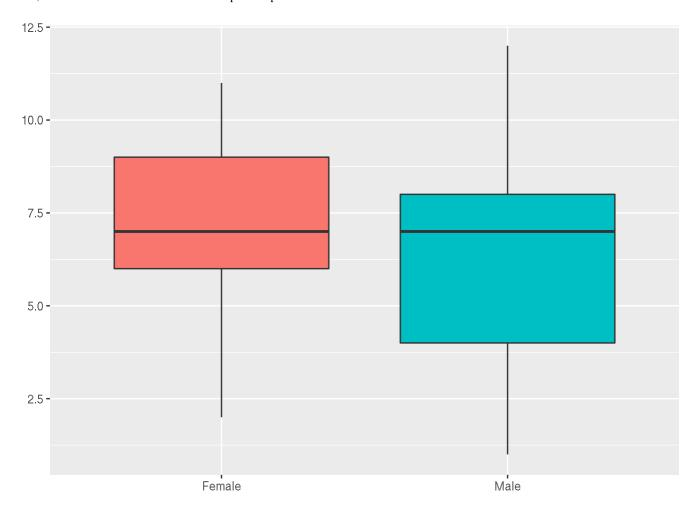
Mediterranean	6
None	90
Other (Specify)	13
Paleo diet	3
Vegan	1
Vegetarian	2
No Data	0
Sum	127

Gender

	Female	Male	No Data	Sum
Diabetic diet	0	1	0	1
Gluten free	6	1	0	7
High protein (e.g. Atkins, Dukan, South Beach)	2	0	0	2
Lactose free diet	2	0	0	2
Mediterranean	4	2	0	6
None	59	31	0	90
Other (Specify)	8	5	0	13
Paleo diet	3	0	0	3
Vegan	1	0	0	1
Vegetarian	2	0	0	2
No Data	0	0	0	0
Sum	87	40	0	127

Mediterranean Diet Score

Min	Median	Mean	Max	StdDev	NoData
1.00	7.00	7.00	12.00	2.48	0



Mediterranean Diet interpretation

Overall

A strong Mediterranean diet	4
A weak Mediterranean diet	114
No Data	0
Sum	118

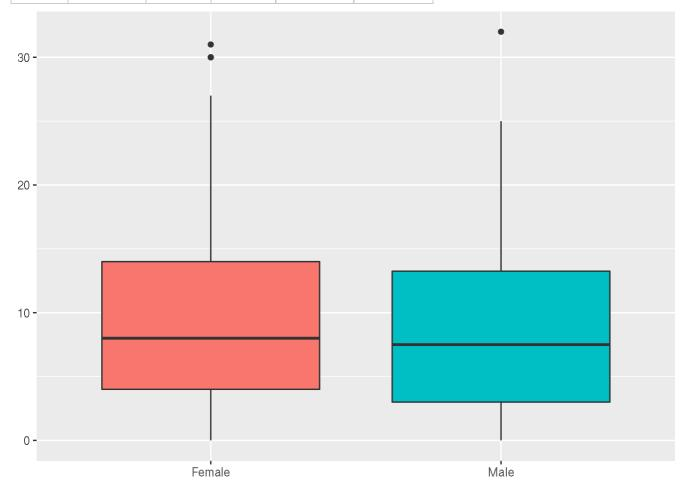
Gender

	Female	Male	No Data	Sum
A strong Mediterranean diet	2	2	0	4
A weak Mediterranean diet	79	35	0	114
No Data	0	0	0	0
Sum	81	37	0	118

CES-D Score

DodoNA, Center for Brain Health: Cohort Descriptive Report at Initial Visit for toolkit

Min	Median	Mean	Max	StdDev	NoData
0.00	8.00	9.75	32.00	7.93	1



CES-D interpretation

Overall

1- no indication of depression	89
2- mild to moderate depression	15
3- possibility of major depression	13
No Data	1
Sum	118

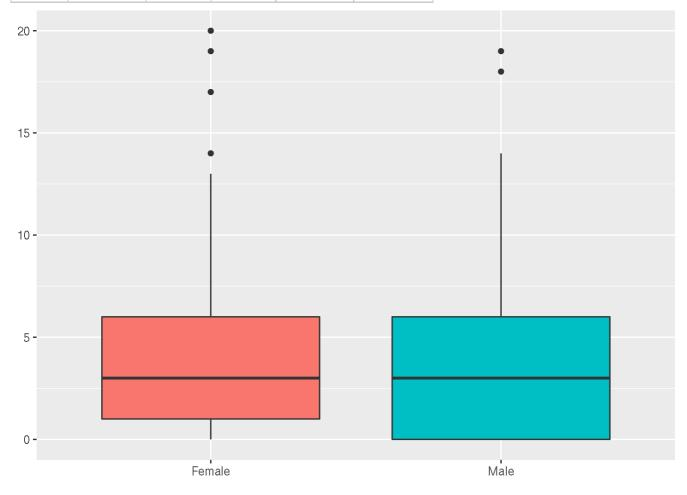
	Female	Male	No Data	Sum
1- no indication of depression	61	28	0	89
2- mild to moderate depression	10	5	0	15
3- possibility of major depression	10	3	0	13

DodoNA, Center for Brain Health: Cohort Descriptive Report at Initial Visit for toolkit

No Data	0	1	0	1
Sum	81	37	0	118

GAD7 score

Min	Median	Mean	Max	StdDev	NoData
0.00	3.00	4.47	20.00	4.92	0



GAD7 interpretation

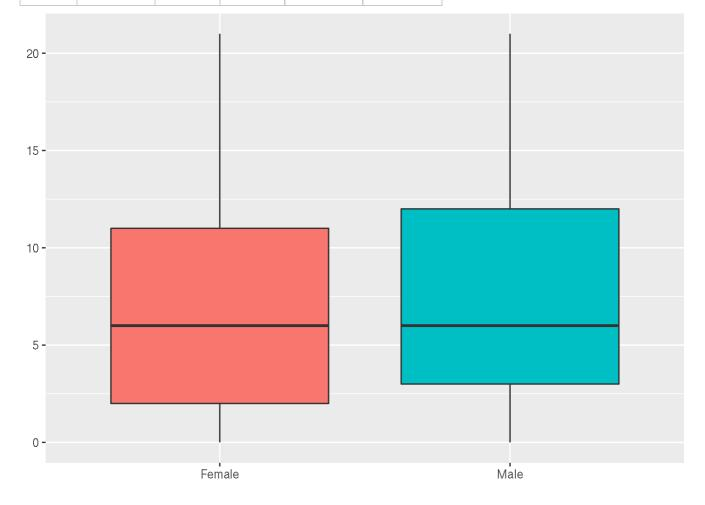
1- Normal	72
2- Mild Anxiety	26
3- Moderate Anxiety	15
4- Severe Anxiety	5
No Data	0
Sum	118

Gender

	Female	Male	No Data	Sum
1- Normal	48	24	0	72
2- Mild Anxiety	21	5	0	26
3- Moderate Anxiety	9	6	0	15
4- Severe Anxiety	3	2	0	5
No Data	0	0	0	0
Sum	81	37	0	118

ISI score

Min	Median	Mean	Max	StdDev	NoData
0.00	6.00	7.35	21.00	5.47	0



ISI interpretation

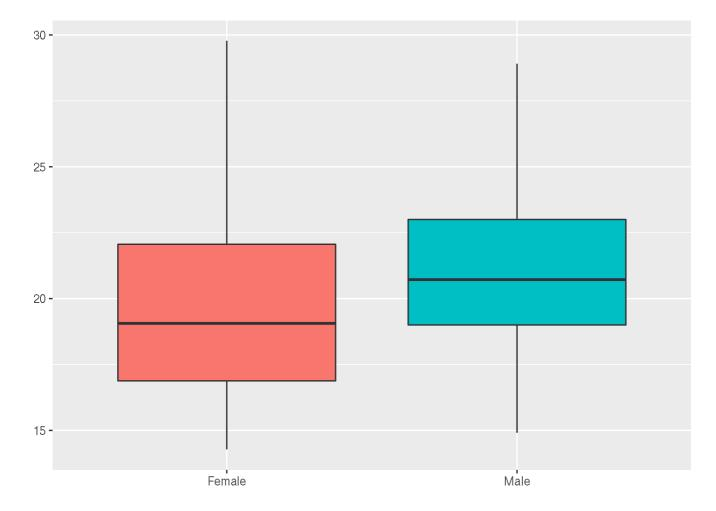
1- No clinically significant insomnia	66
2- Subthreshold insomnia	38
3- Clinical insomnia (moderate severity)	14
No Data	0
Sum	118

Gender

	Female	Male	No Data	Sum
1- No clinically significant insomnia	44	22	0	66
2- Subthreshold insomnia	27	11	0	38
3- Clinical insomnia (moderate severity)	10	4	0	14
No Data	0	0	0	0
Sum	81	37	0	118

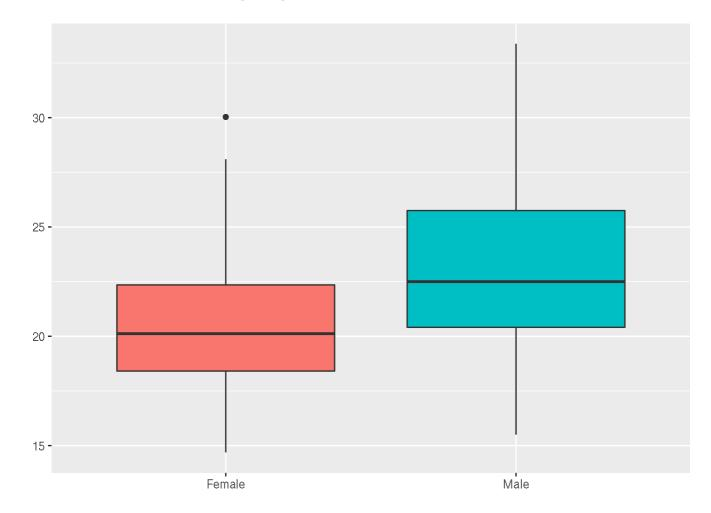
9HPT, dominant trial 2

Min	Median	Mean	Max	StdDev	NoData
14.28	19.81	19.95	29.78	3.14	0



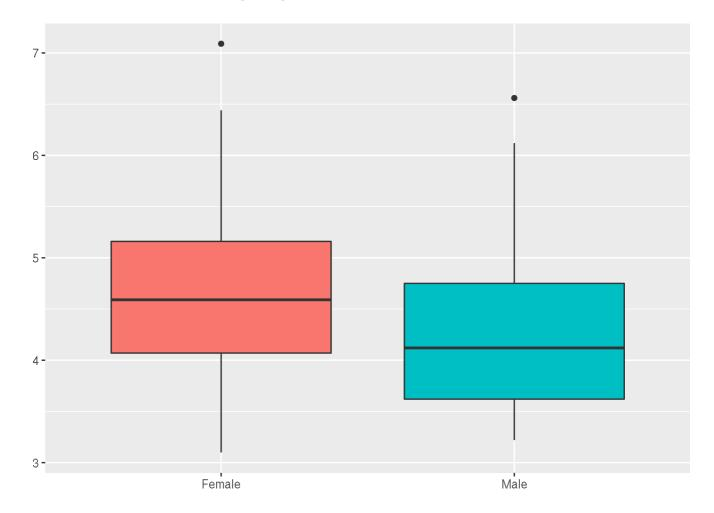
9HPT, nondominant trial 2

Min	Median	Mean	Max	StdDev	NoData
14.69	20.75	21.32	33.38	3.63	0



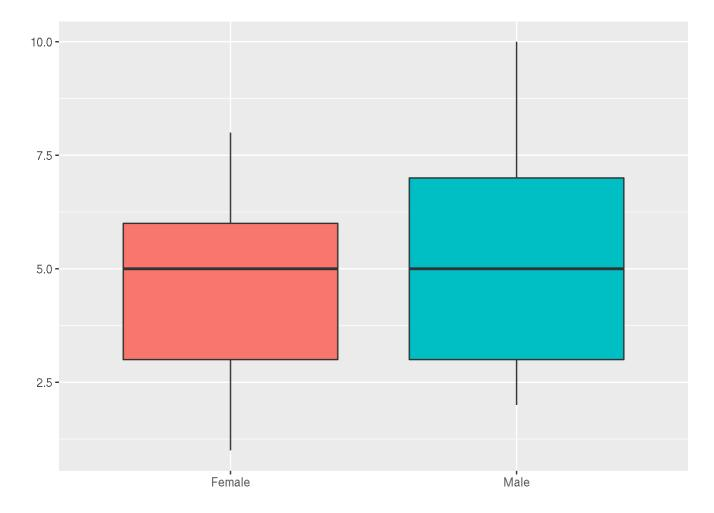
25ft walk trial 2

Min	Median	Mean	Max	StdDev	NoData
3.10	4.48	4.55	7.09	0.88	0



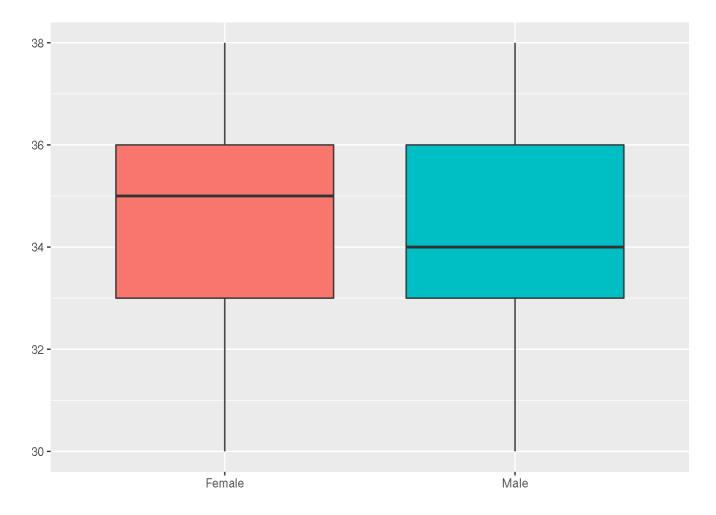
Brain health quiz answered yes

Min	Median	Mean	Max	StdDev	NoData
1.00	5.00	4.85	10.00	1.98	0



STMS score

Min	Median	Mean	Max	StdDev	NoData
30.00	35.00	34.52	38.00	2.39	33



STMS interpretation

Overall

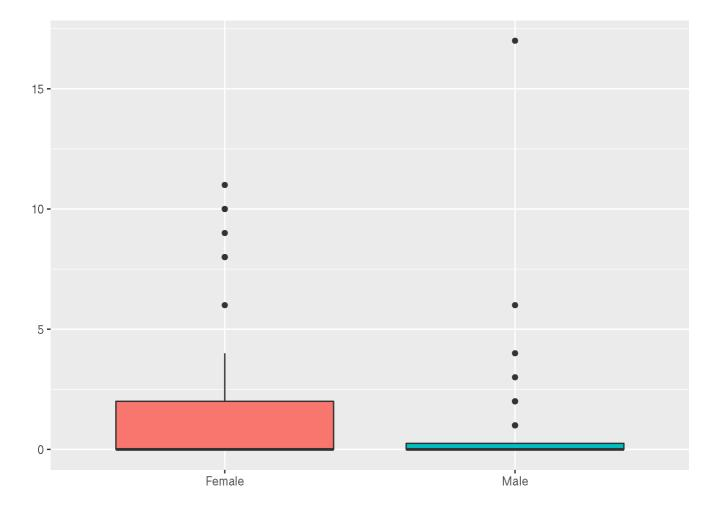
within normal limits (30-38)	85
No Data	33
Sum	118

Gender

	Female	Male	No Data	Sum
within normal limits (30-38)	57	28	0	85
No Data	24	9	0	33
Sum	81	37	0	118

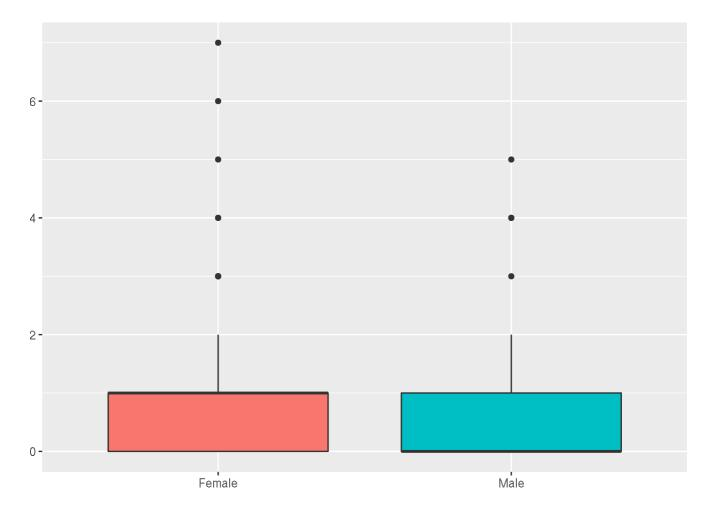
UPDRS motor score

Min	Median	Mean	Max	StdDev	NoData
0.00	0.00	1.29	17.00	2.83	9



AD8 score

Min	Median	Mean	Max	StdDev	NoData
0.00	1.00	0.97	7.00	1.37	0



AD8 interpretation

Overall

1- Normal cognition	92
2- Cognitive impairment is likely to be present	26
No Data	0
Sum	118

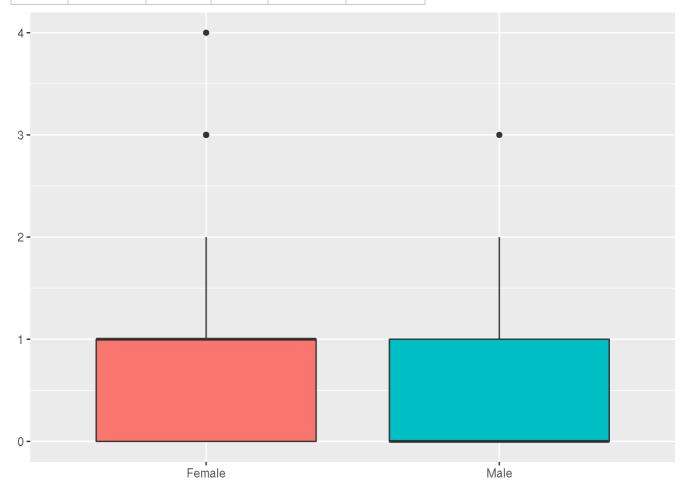
Gender

	Female	Male	No Data	Sum
1- Normal cognition	62	30	0	92
2- Cognitive impairment is likely to be present	19	7	0	26
No Data	0	0	0	0
Sum	81	37	0	118

Parkinsonism screening score

DodoNA, Center for Brain Health: Cohort Descriptive Report at Initial Visit for toolkit

Min	Median	Mean	Max	StdDev	NoData	
0.00	0.00	0.69	4.00	0.87	0	



Parkinsonism screening interpretation

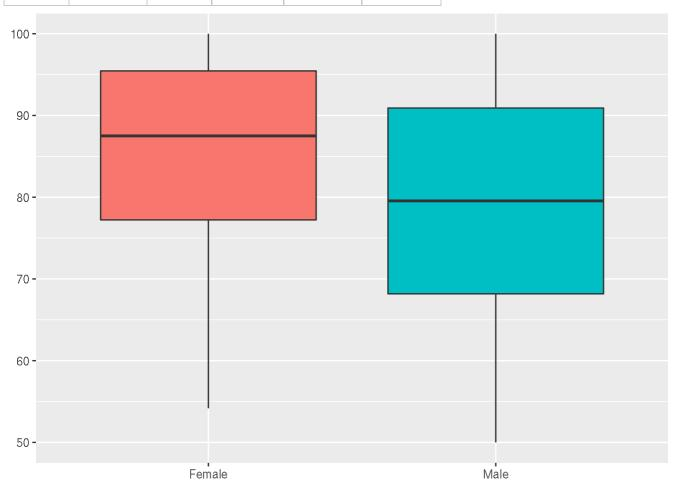
Overall

Screens negative for possible Parkinsonism	117
Screens positive for possible Parkinsonism	1
No Data	0
Sum	118

	Female	Male	No Data	Sum
Screens negative for possible Parkinsonism	80	37	0	117
Screens positive for possible Parkinsonism	1	0	0	1
No Data	0	0	0	0
Sum	81	37	0	118

Brain health readiness score

Min	Median	Mean	Max	StdDev	NoData
50.00	84.09	83.94	100.00	11.68	1



Impression, cognitive impairment

Overall

No	118
No Data	0
Sum	118

	Female	Male	No Data	Sum
No	81	37	0	118
No Data	0	0	0	0
Sum	81	37	0	118

Impression, parkinsonism

Overall

No	117
Yes	1
No Data	0
Sum	118

Gender

	Female	Male	No Data	Sum
No	81	36	0	117
Yes	0	1	0	1
No Data	0	0	0	0
Sum	81	37	0	118

Impression, at least one risk factor

Overall

Yes	118
No Data	0
Sum	118

Gender

	Female	Male	No Data	Sum
Yes	81	37	0	118
No Data	0	0	0	0
Sum	81	37	0	118

Head injury with lost consciousness

No	91
Yes	27

No Data	0
Sum	118

Gender

	Female	Male	No Data	Sum
No	62	29	0	91
Yes	19	8	0	27
No Data	0	0	0	0
Sum	81	37	0	118

Head injury received medical attention

Overall

No	82
Yes	36
No Data	0
Sum	118

Gender

	Female	Male	No Data	Sum
No	54	28	0	82
Yes	27	9	0	36
No Data	0	0	0	0
Sum	81	37	0	118

Prior nootropics

Overall

None	118
No Data	0
Sum	118

	Female	Male	No Data	Sum

None	81	37	0	118
No Data	0	0	0	0
Sum	81	37	0	118

Prior dopaminergics

Overall

None	116
Other - specify	1
Pramipexole (IR)	1
No Data	0
Sum	118

Gender

	Female	Male	No Data	Sum
None	80	36	0	116
Other - specify	0	1	0	1
Pramipexole (IR)	1	0	0	1
No Data	0	0	0	0
Sum	81	37	0	118

Prior nutraceuticals

Alpha-lipoic acid	5
Calcium	31
Coconut oil	7
Coenzyme Q10	13
Curcumin/Turmeric	14
Folic acid	16
Ginko biloba	3
Magnesium	3

Multi-Vitamin 5	5
None 13	3
Omega-3/DHA/fish oil 5	7
Probiotics 24	4
Resveratrol	4
Vitamin B12 2	1
Vitamin B6	7
Vitamin B-complex 20	6
Vitamin C 33	3
Vitamin D 70	0
Vitamin E 1	5
No Data	1
Sum 43	1

	Female	Male	No Data	Sum
Alpha-lipoic acid	5	0	0	5
Calcium	26	5	0	31
Coconut oil	7	0	0	7
Coenzyme Q10	9	4	0	13
Curcumin/Turmeric	11	3	0	14
Folic acid	14	2	0	16
Ginko biloba	1	2	0	3
Magnesium	2	1	0	3
Melatonin	11	2	0	13
Multi-Vitamin	37	18	0	55
None	8	5	0	13
Omega-3/DHA/fish oil	41	16	0	57
Probiotics	19	5	0	24

Resveratrol	3	1	0	4
Vitamin B12	20	1	0	21
Vitamin B6	6	1	0	7
Vitamin B-complex	19	7	0	26
Vitamin C	22	11	0	33
Vitamin D	50	20	0	70
Vitamin E	11	4	0	15
No Data	1	0	0	1
Sum	323	108	0	431

CT head

Overall

No	80
Yes	38
No Data	0
Sum	118

Gender

	Female	Male	No Data	Sum
No	51	29	0	80
Yes	30	8	0	38
No Data	0	0	0	0
Sum	81	37	0	118

MRI brain

No	72
Yes	46
No Data	0
Sum	118

Gender

	Female	Male	No Data	Sum
No	47	25	0	72
Yes	34	12	0	46
No Data	0	0	0	0
Sum	81	37	0	118

PET glucose

Overall

No	118
No Data	0
Sum	118

Gender

	Female	Male	No Data	Sum
No	81	37	0	118
No Data	0	0	0	0
Sum	81	37	0	118

PET amyloid

Overall

No	118
No Data	0
Sum	118

	Female	Male	No Data	Sum
No	81	37	0	118
No Data	0	0	0	0
Sum	81	37	0	118

Datscan

Overall

No	118
No Data	0
Sum	118

Gender

	Female	Male	No Data	Sum
No	81	37	0	118
No Data	0	0	0	0
Sum	81	37	0	118

EEG

Overall

No	108
Yes	10
No Data	0
Sum	118

Gender

	Female	Male	No Data	Sum
No	73	35	0	108
Yes	8	2	0	10
No Data	0	0	0	0
Sum	81	37	0	118

Neuropsychology

No	110
Yes	8
No Data	0

Sum

118

Gender

	Female	Male	No Data	Sum
No	75	35	0	110
Yes	6	2	0	8
No Data	0	0	0	0
Sum	81	37	0	118

Polysomnography

Overall

No	90
Yes	28
No Data	0
Sum	118

Gender

	Female	Male	No Data	Sum
No	63	27	0	90
Yes	18	10	0	28
No Data	0	0	0	0
Sum	81	37	0	118

Genetic testing

Overall

APOE genotype	7
None	109
Other	2
No Data	0
Sum	118

	Female	Male	No Data	Sum
APOE genotype	5	2	0	7
None	74	35	0	109
Other	2	0	0	2
No Data	0	0	0	0
Sum	81	37	0	118

CSF amyloid/tau ratio

Overall

No	118
No Data	0
Sum	118

Gender

	Female	Male	No Data	Sum
No	81	37	0	118
No Data	0	0	0	0
Sum	81	37	0	118

Family history dementia

Overall

No	20
Yes	98
No Data	0
Sum	118

	Female	Male	No Data	Sum
No	12	8	0	20
Yes	69	29	0	98
No Data	0	0	0	0

Sum 81 37 0 118

Family history dementia, members

Overall

Overall		
Brother	5	
Father	22	
MAunt	7	
MCousin	3	
MGF	5	
MGM	15	
Mother	64	
MUncle	3	
Other	3	
PAunt	3	
PGF	5	
PGM	7	
PUncle	3	
Sister	5	
No Data	20	
Sum	170	

	Female	Male	No Data	Sum
Brother	2	3	0	5
Father	13	9	0	22
MAunt	5	2	0	7
MCousin	3	0	0	3
MGF	5	0	0	5
MGM	10	5	0	15
Mother	50	14	0	64

MUncle	2	1	0	3
Other	3	0	0	3
PAunt	2	1	0	3
PGF	2	3	0	5
PGM	6	1	0	7
PUncle	2	1	0	3
Sister	4	1	0	5
No Data	12	8	0	20
Sum	121	49	0	170

Family history Parkinsons

Overall

No	94
Yes	24
No Data	0
Sum	118

Gender

	Female	Male	No Data	Sum
No	63	31	0	94
Yes	18	6	0	24
No Data	0	0	0	0
Sum	81	37	0	118

Family history Parkinsons, members

Brother	1
Father	7
MAunt	3
MCousin	1

Mother 3 MUncle 1 Other 2 PCousin 2 PGF 1 PGM 2 PUncle 1 Sister 2	MGF	4
Other 2 PCousin 2 PGF 1 PGM 2 PUncle 1	Mother	3
PCousin 2 PGF 1 PGM 2 PUncle 1	MUncle	1
PGF 1 PGM 2 PUncle 1	Other	2
PGM 2 PUncle 1	PCousin	2
PUncle 1	PGF	1
	PGM	2
Sister 2	PUncle	1
	Sister	2
No Data 94	No Data	94
Sum 124	Sum	124

	Female	Male	No Data	Sum
Brother	1	0	0	1
Father	3	4	0	7
MAunt	3	0	0	3
MCousin	1	0	0	1
MGF	4	0	0	4
Mother	2	1	0	3
MUncle	1	0	0	1
Other	2	0	0	2
PCousin	2	0	0	2
PGF	1	0	0	1
PGM	1	1	0	2
PUncle	1	0	0	1
Sister	2	0	0	2
No Data	63	31	0	94
Sum	87	37	0	124

Family history ALS

Overall

No	115
Yes	3
No Data	0
Sum	118

Gender

	Female	Male	No Data	Sum
No	79	36	0	115
Yes	2	1	0	3
No Data	0	0	0	0
Sum	81	37	0	118

Family history ALS, members

Overall

Other	1
PCousin	1
PGM	1
No Data	115
Sum	118

Gender

	Female	Male	No Data	Sum
Other	0	1	0	1
PCousin	1	0	0	1
PGM	1	0	0	1
No Data	79	36	0	115
Sum	81	37	0	118

Family history depression

Overall

No	90
Yes	28
No Data	0
Sum	118

Gender

	Female	Male	No Data	Sum
No	58	32	0	90
Yes	23	5	0	28
No Data	0	0	0	0
Sum	81	37	0	118

Family history depression, members

Overall

3	
1	
8	
1	
4	
13	
1	
1	
1	
7	
1	
90	
131	

Female Male No Data Sun	1
-------------------------	---

DodoNA, Center for Brain Health: Cohort Descriptive Report at Initial Visit for toolkit

Brother	2	1	0	3
Daughter	1	0	0	1
Father	8	0	0	8
MCousin	1	0	0	1
MGM	3	1	0	4
Mother	10	3	0	13
PCousin	1	0	0	1
PGM	1	0	0	1
PUncle	1	0	0	1
Sister	4	3	0	7
Son	1	0	0	1
No Data	58	32	0	90
Sum	91	40	0	131

Family history sleep apnea

Overall

No	107
Yes	11
No Data	0
Sum	118

Gender

	Female	Male	No Data	Sum
No	72	35	0	107
Yes	9	2	0	11
No Data	0	0	0	0
Sum	81	37	0	118

Family history sleep apnea, members

Brother	8
Father	2
MCousin	1
Mother	2
PUncle	1
No Data	107
Sum	121

	Female	Male	No Data	Sum
Brother	6	2	0	8
Father	2	0	0	2
MCousin	1	0	0	1
Mother	2	0	0	2
PUncle	1	0	0	1
No Data	72	35	0	107
Sum	84	37	0	121